

# Stellar 7W LED COB Downlight

Installation and Operating Instructions



Read and follow instructions before operating your LED Downlight.

Save this manual for future reference.

Package includes:

1 X Stellar 7W LED COB Downlight

1 x Manual

# Safety:

- Installation of this luminaire should only be carried out by a qualified electrician or competent person to the current building and IEE Wiring Regulations (BS7671).
- Before installation/maintenance, ensure that all mains supply to the luminaire is switched off and the circuit fuses are removed or switched off.
- Check the total load on the circuit (including when this luminaire is fitted) does not exceed the rating of the circuit cable, fuse or circuit breaker.
- Please note the IP (Ingress of Protection) rating of this luminaire when deciding the location for installation.
- This product is IP20.
- DO NOT cover the luminaire with any insulation or flammable materials.

INS-769546-V2

# TIME LED is part of Pitacs Limited. For customer support contact:

Bradbourne Point, Bradbourne Drive, Tilbrook, Milton Keynes, Buckinghamshire MK7 8AT
T: +44 (0)1908 271155 F: +44 (0)1908 640017 E: info@timeled.co.uk W: www.timeled.co.uk











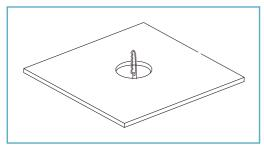





Product Code	769546
Size (mm)	Ø96x85
Watts	7W
Lumens	600lm
Dimmable	No
Beam Angle	38°

Lifespan	50,000 Hours
Colour Temp	Cool White 4000-4500K
Material	Aluminium Body
IP Rating	IP20
Voltage	220-240V
Warranty	5 Years

#### Installation Instructions:

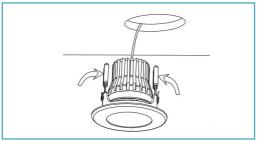


 Cut a suitable hole in the ceiling as per the cut-out details. Ensure that it does not damage electrical cables, water/gas pipes or ceiling joists.

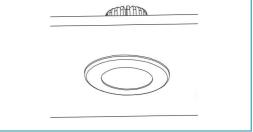


Connect the driver to the power and luminaire ensuring all wires are in the right location.

## DISCONNECT POWER BEFORE INSTALLATION



3) Hold back the spring clip and push the lamp in. Make sure the downlight is fixed securely and flush against the ceiling.



 Ensure luminaire is secure in place and turn the power back on to test that it is properly functioning.

## Cleaning:

- · Do not use any chemical or abrasive cleaners.
- Clean product with a soft, dry cloth.

#### Warranty:

This product is warranted to be free of defects in materials, design and workmanship for 5 years from the date of
purchase (conditions apply, please see TIME LED website for further details). If a suspected fault should develop in
this time, please contact us via the address on the front.

#### Recycling Advice:

Waste Electrical products should not be disposed of with household waste. Please recycle where facilities exist. Check with your local authority or retailer for recycling advice.

Full Technical specification available upon request. Contact info@timeled.co.uk for PDF.

